

# Portable Extractor Products

**1XP Series Pumps** 



# 1XP — Raising the Bar on Quality

# Cat Pumps set out to design the best extractor pump available

# **Customers asked for three things:**

- 1. Build a pump that lasts longer than the competition
- 2. Make the pump easy to retrofit into existing equipment
- 3. Develop a design that will not leak and put contamination on the surface being cleaned

No detail was overlooked to make the 1XP the best choice for portable extractor applications. A patented greaseless design and 100% sealed wet-end means no maintenance and zero leaks. Solid ceramic plungers do not score and wear like stainless steel plungers — so pump life is increased by a factor of 10 or more in some cases.

Customers who have upgraded their extractors to the 1XP have reported smoother and quieter operation, faster and more consistent priming, and greatly increased pump life. Maybe this is a good time for you to consider the 1XP from Cat Pumps?

#### **Pump**

•	
Flow:	0.5 – 2 gpm
Pressure range:	100 – 1000 psi
RPM:	1750 (60 Hz)
	1450 (50 Hz)
Inlet Pressure Range:	Gravity to 40 psi
Maximum liquid temperature:	140° F
Inlet Port:	3/8" NPT(F)
Discharge Ports:	3/8" NPT(F)
Seals:	Fluorocarbon (FPM)
Manifold:	Plated Aluminum

#### **AC (Induction) Motor**

/ to (illiametion) motor	
HP	1/3, 1/2, 3/4
Туре	ODP
Volts	115/230
Hz	50/60
RPM	1450/1750
Phase	Single
Service Factor	1.0/1.35 (50/60)
Start	Capacitor
Recognized	CE, UL, and CSA

#### **DC (Permanent Magnet) Motor**

HP	1/3
Туре	ODP
Volts	120 Rectified DC
RPM (at rated load)	1750
Service Factor	1



#### **Patented water-lubricated technology**

- Designed to fit extractor space and footprint
- Supported by Cat Pumps industry leading customer service
- Off-the-shelf delivery
- Highest quality control means long life and hours of trouble-free service



AC (Induction) Motor



DC (Permanent Magnet) Motor

# 1XP Features add up to long life and trouble-free service

# 1 Easily Primed

- Self-Priming just turn it on
- Cat Pumps exclusive Super Flow Technology

## Patented Greaseless Design

- Greaseless = no maintenance
- Greaseless = no grease stains
- 100% sealed wet end = no leakage

## **3** Solid Ceramic Plungers

- Improved seal life ceramic does not score like stainless steel plungers
- Ceramic plungers do not require changing when replacing seals

## Conveniently Located Ports

- Easy to assemble and maintain
- Improved Inlet conditions

# Proven High-Pressure Seals

- · Consistent quality
- · Life measured in thousands of hours

# **6** Supported Crankshaft


- Crankcase supports motor shaft with water lubricated bearing
- · Reduces side load and extends seal life

# Industrial Motors

- AC (Induction)
- DC (Permanent Magnet)

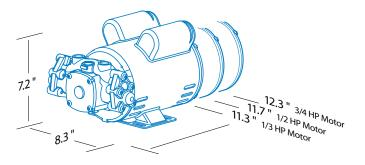
# 8 Easy to Drain

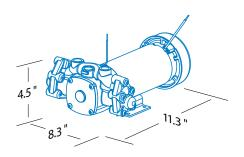
- · Faster service
- Less mess



# **Compact Design**

The 1XP Series Pumps are designed for high performance with a small footprint.





#### **Selection Chart - AC (Induction Motor)**

GPM	Max PSI	Amps (at max psi)	Pump Assembly	Motor HP
0.5	800	3.9	1XP050.031	_
0.75	600	4	1XP075.031	
0.85	600	4	1XP085.031	
1	500	4	1XP100.031	1/3
1.25	400	3.6	1XP125.031	
1.5	325	3.9	1XP150.031	
2	250	3.7	1XP200.031	
0.4	1000	6.3	1XP050.051	
0.7	1000	7.8	1XP075.051	
0.8	1000	7.5	1XP085.051	
0.9	800	7.4	1XP100.051	1/2
1.2	800	7.6	1XP125.051	
1.5	600	7.3	1XP150.051	
2	450	7.2	1XP200.051	
1.4	800	8.8	1XP150.071	2/4
2	550	8.3	1XP200.071	3/4

<sup>\*</sup> Based on 60 Htz, 120 VAC

## **Selection Chart - DC (Permanent Magnet)**

GPM	Max PSI	Amps (at max psi)	Pump Assembly	Motor HP
0.5	600	3.5	1XP050.03DC	
0.75	500	3.5	1XP075.03DC	
0.85	400	3.6	1XP085.03DC	
1	350	3.6	1XP100.03DC	1/3
1.25	300	3.6	1XP125.03DC	
1.5	250	3.7	1XP150.03DC	
2.3	150	3.6	1XP200.03DC	

<sup>\*</sup> Based on 120 Volt Rectified Power

Cat Pumps is committed to producing the highest quality products and getting them to you fast, supported by off-the-shelf delivery and the best customer service possible. As always, we welcome your questions, suggestions and inquiries. When it needs to run, make it Cat Pumps.

# **Accessories and Kits**



#### **Pressure Regulators**

7084C 100 - 600 psi 7085C 205 - 2300 psi 999254 Panel Mount Assembly

Inlet Port 1/4" NPT(M) By-Pass Port 1/2" Hose Barb



#### **Pressure Unloader**

 7582 100 - 1000 psi
 999195 Panel Mount Assembly

Inlet/Discharge Ports 3/8" NPT(M) By-Pass Port 3/8" NPT(F)



#### **Strainer**

7203.3 1/2" NPT(M) 7204.4 1/2" NPT(F)



#### **Pressure Gauge**

6091 Bottom Mount 1/4" NPT(M)

6092 Rear Mount 1/4" NPT(M)



#### **DC Motor Service Parts**

76127 Brush Kit76242 Bridge Rectifier



#### **Pump Service Parts**

76227 Inlet Valve Kit
76218 Discharge Valve Kit
76219 Seal & O-Ring Kit
76555 Plunger Rod Assy



#### **CAT PUMPS**

1681 - 94TH LANE N.E. MINNEAPOLIS, MN 55449-4324 PHONE (763) 780-5440 — FAX (763) 780-2958 e-mail: techsupport@catpumps.com www.catpumps.com